

# Fixed Income Insights January 2025

# The Big Mac<sup>1</sup> on Fixed Income

From Tactical to Strategic in EUR Credit

#### **Author**



Benoit Anne Managing Director Strategy and Insights Group

We believe that EUR IG is not only an attractive asset class from a tactical standpoint, but also when considering strategic allocations to fixed income. EUR IG offers compelling defensive characteristics—especially relative to its US counterpart—in a market environment where the need to de-risk multi-asset portfolios may become more pressing. Besides its defensive features, EUR IG offers interesting diversification benefits and has delivered superior risk-adjusted returns over the long term.

The tactical case for exposure to EUR IG remains strong. We believe that the eurozone is a sweet spot in the global fixed income universe. First, the case for being tactically long duration in Europe is compelling, as the ECB will likely deliver multiple rate cuts in the period ahead. Current market pricing suggests that the ECB will cut by about 100bp over the next year, but there is a strong possibility that they ease their policy rate even more, thereby helping promote market rate compression in the process (Exhibit 1). Besides the favorable long duration environment, EUR credit fundamentals remain robust despite the challenging growth backdrop in the region. Finally, EUR IG is supported by its attractive valuation, especially on a relative value basis against its peers, as well as by strong technicals, including healthy inflows into the asset class. On the valuation front, the current break-even spread for EUR IG stands at 23bp or almost double that of US IG (12bp).¹

#### Exhibit 1: ECB Policy Rate and Current Market Pricing Expectation



Sources: Bloomberg. Monthly data from January 2020 through December 2024. Implied policy rate based on forward cash curve. Data as of 13 January 2025.

<sup>&</sup>lt;sup>1</sup> The Big Mac, which is a hint at big macro, is a periodic global fixed income note that discusses relevant topics in the global fixed income/global macro environment.

January 2025




There is a need to de-risk multi-asset portfolios. We believe that global markets may be at a crossroads, with policy uncertainty and macro volatility set to rise in the period ahead, especially in the context of Trump 2.0. With that in mind, it would make sense to envisage a de-risking of multi-asset portfolios, including through a higher allocation to fixed income. Overall, we believe that fixed income is well positioned as an attractive de-risking asset class, given that all-in yields currently trade at historically elevated levels. On the equity side, while the market backdrop remains broadly supportive of risky assets, there is a growing concern about current market valuations and what they may mean for expected long-term equity returns.

#### EUR IG is an interesting de-risking asset class option given its attractive defensive characteristics.

For a start, the volatility of EUR IG total returns is markedly lower than that of US IG returns, suggesting that EUR IG tends to be less risky. Specifically, over the past 10 years, EUR IG total return volatility stood at 4.8%, or well below the 7% registered for US IG. Likewise, EUR IG also displays a more favorable volatility profile when it comes to the volatility of credit returns, *i.e.*, excluding the returns from the underlying rate exposure. In particular, 10-year credit return volatility stands at 3.4% for EUR IG, against 4.7%, a substantially higher number, for US IG. There are many other ways to measure asset class risks and according to these alternative metrics, EUR IG stands out as a more defensive asset class than its US counterpart. For instance, one of the risk measures that is popular amongst our fixed income portfolio managers is Duration Times Spread (DTS). As illustrated by Exhibit 2, EUR IG produces the lowest DTS in the global credit universe, well below that of US IG.

Exhibit 2: A Measure of Fixed Income Risk, Duration Times Spread (DTS)



As of 13 Jan. 2025 Based on spread duration x spreads

Source: Bloomberg. Data as of 13 Jan 2025. DTS is a measure of risk. DTS = spread x duration. US Agg = Bloomberg US Aggregate index. Global Agg = Global aggregate index. US IG = Bloomberg US Aggregate Corporate Index. US HY = Bloomberg US Corporate High Yield Index. EM Sovereign = J.P. Morgan EMBI Global Diversified Index. Europe IG = Bloomberg Pan-Euro Aggregate Corporate Index. Europe HY = Bloomberg Pan-European High Yield Index. Global credit = Bloomberg Global Aggregate Corporate Index. Canada IG = Bloomberg Canada Aggregate Corporate Index. US Agg-Eligible Taxable Munis = Bloomberg US Taxable Municipal Aggregate Eligible Index.

Similarly, the analysis of the ratio of spread per unit of credit risk is also favorable to EUR IG. Based on an average rating of A3/BAA1, the current spread of 102bp produces a credit-rating adjusted spread of 14bp.<sup>2</sup> This is markedly higher than the 11bp per unit of credit rating adjusted spread displayed by US IG. In other words, investors are better compensated with EUR IG per unit of credit risk.

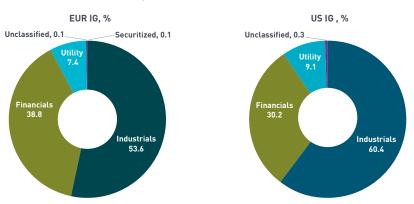
Finally, while it may not be relevant to analyze outright default rates for the IG credit universe, rating drift is an important consideration. On this front, the long-term up/down ratio—which compares the number of rating upgrades to rating downgrades—has been higher for Western Europe than for the US, pointing to stronger rating dynamics in the region.<sup>3</sup>

January 2025



**EUR IG offers diversification benefits relative to US IG.** The first level of differentiation can be found in terms of the index sector composition (Exhibit 3). In particular, exposure to financials is considerably higher for EUR IG relative to US IG, which may be an attractive index characteristic in the face of elevated interest rates. In contrast, the weight of industrials is significantly smaller than for its US counterpart. Likewise, the country of risk exposure is considerably more diversified by design than the US index. For instance, the top 3 countries of risk for the EUR IG index include the US (21%), France (20%), and Germany (14%), whereas in the case of US IG, they are the US (86%), the UK (4%) and Canada (3%), a very different profile in terms of geographical concentration risk.<sup>4</sup>

Exhibit 3: Sector Composition, EUR IG and US IG



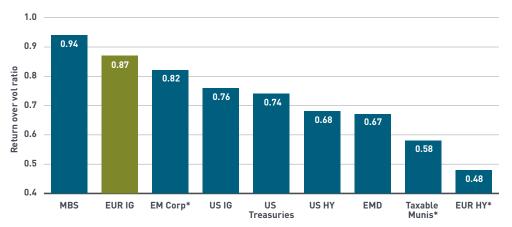
Source: Bloomberg. Europe IG = Bloomberg Pan-Euro Aggregate Corporate Index. US IG = Bloomberg US Aggregate Corporate Index. Data as of 15 Jan. 2025.

In addition, it is worth pointing out that EUR IG's correlation with global equities is markedly lower than that of US IG, suggesting that EUR IG offers some diversification benefits—as well as being more defensiveness—when it comes to exposure to risky assets. We believe that this is an enticing feature given the potential risks surrounding global equities in the period ahead.

**EUR credit has produced compelling risk-adjusted returns over the long term.** Looking back at historical performance in global fixed income, EUR IG stands out as one of the most attractive asset classes from a risk-adjusted return perspective. Indeed, only US MBS have delivered a stronger volatility-adjusted return since the late 1990s. A ratio of 0.88 for return to volatility is remarkable, in our view, especially when established over such a long-time horizon (Exhibit 4). The strong EUR IG outperformance on a risk-adjusted basis can partly be explained by the fact that historically, the eurozone has provided a more fixed income-friendly macro environment than the US. In addition, the historical performance of US credit, which features higher volatility, has been somewhat impacted by greater return swings.



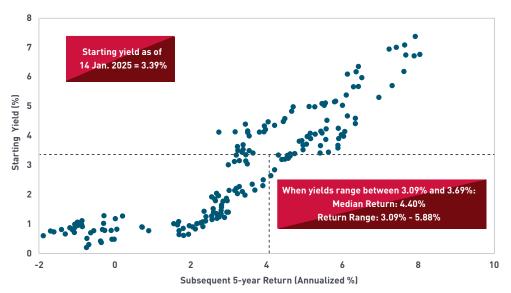
Exhibit 4: Long-Term Risk-Adjusted Returns



Sources: Bloomberg. Ratio is calculated as total return over total return volatility during the same period. Indices used include: US Mortgage = Bloomberg US MBS Index. US IG = Bloomberg US Aggregate Corporate Index. US HY = Bloomberg US Corporate High Yield Index. EM Sovereign = J.P. Morgan EMBI Global Diversified Index. EM Corporate = J.P. Morgan CEMBI Broad Diversified Index. Europe IG = Bloomberg Pan-Euro Aggregate Corporate Index. Europe HY = Bloomberg Pan-European High Yield Index. US Agg-Eligible Taxable Municipal Aggregate Eligible Index. US Treasuries = Bloomberg US Treasury index. Ratio measured over the period of July 1998 to Dec. 2024, except for EM Corp (since Jan. 2002), taxable munis (since sept. 2003) and EUR HY (since Jan. 1999) due to data limitations. Past performance is no guarantee of future results.

**Entry points matter for long-term expected returns.** Given the current attractive level of EUR IG yields, the outlook for expected returns has improved considerably. This is because there has historically been a strong relationship between starting yields like today's and robust future returns. For instance, at a starting yield of 3.39% for EUR IG, the median annualized return for the subsequent five years — using a 30-basis-point range around the starting yield — stands at 4.40%, an attractive hypothetical return, with a return range of 3.09% to 5.88% (Exhibit 5).

Exhibit 5: EUR IG: Starting Yield vs. Subsequent 5-Year Total Returns



Bloomberg. EUR IG = Bloomberg Pan-Euro Aggregate Corporate Index. Monthly data from January 2005 through December 2024. Past performance is no guarantee of future results.

January 2025



Overall, we believe that the strategic case for exposure to EUR IG is compelling, mainly reflecting its interesting characteristics and historical return profile.

#### **End Notes**

- <sup>1</sup> Bloomberg. EUR IG = Bloomberg Pan-Euro Aggregate Corporate Index. US IG = Bloomberg US Aggregate Source Corporate Index. The break-even spread is calculated as the ratio of option-adjusted spreads to duration. Data as of 15 Jan. 2025.
- <sup>2</sup> Source: Moody's. This calculation is based on a numerical scale for credit ratings, starting with 1 for Aaa, 2 for Aa1, 3 for Aa2 etc.
- <sup>3</sup> Bloomberg, S&P, Moody's. The up/down ratio has been calculated for the period 2015 -2024 using annual data for IG rating moves for both Moody's and S&P for the US and Western Europe, respectively.
- <sup>4</sup> Source: Bloomberg. Bloomberg. EUR IG = Bloomberg Pan-Euro Aggregate Corporate Index. US IG = Bloomberg US Aggregate Corporate Index. Country of risk composition. Data as of 15 Jan. 2025.
- <sup>5</sup> Source: Bloomberg, MSCI. The 2-year correlation with the MSCI World Index stands at 66% and 85% for EUR IG and US IG, respectively. Based on monthly total returns, calculated over the period Jan. 2022/Jan. 2025 (data as of 15 Jan. for Jan. 2025).

January 2025



Source: Bloomberg Index Services Limited. BLOOMBERG® is a trademark and service mark of Bloomberg Finance L.P. and its affiliates (collectively "Bloomberg"). Bloomberg or Bloomberg's licensors own all proprietary rights in the Bloomberg Indices. Bloomberg neither approves or endorses this material or guarantees the accuracy or completeness of any information herein, or makes any warranty, express or implied, as to the results to be obtained therefrom and, to the maximum extent allowed by law, neither shall have any liability or responsibility for injury or damages arising in connection therewith.

Information has been obtained from sources believed to be reliable, but J.P. Morgan does not warrant its completeness or accuracy. The Index is used with permission. The Index may not be copied, used, or distributed without J.P. Morgan's prior written approval. Copyright 2024, J.P. Morgan Chase & Co. All rights reserved.

The views expressed herein are those of the MFS Strategy and Insights Group within the MFS distribution unit and may differ from those of MFS portfolio managers and research analysts. These views are subject to change at any time and should not be construed as the Advisor's investment advice, as securities recommendations, or as an indication of trading intent on behalf of MFS.

Diversification does not guarantee a profit or protect against a loss. Past performance is no guarantee of future results.

#### **GLOBAL DISCLOSURE**

Unless otherwise indicated, logos and product and service names are trademarks of MFS® and its affiliates and may be registered in certain countries.

Distributed by: U.S. - MFS Institutional Advisors, Inc. ("MFSI"), MFS Investment Management and MFS Fund Distributors, Inc., Member SIPC; Latin America - MFS International Ltd.; Canada – MFS Investment Management Canada Limited. Note to UK and Switzerland readers: Issued in the UK and Switzerland by MFS International (U.K.) Limited ("MIL UK"), a private limited company registered in England and Wales with the company number 03062718, and authorised and regulated in the conduct of investment business by the UK Financial Conduct Authority. MIL UK, an indirect subsidiary of MFS®, has its registered office at One Carter Lane, London, EC4V 5ER. Note to Europe (ex UK and Switzerland) readers: Issued in Europe by MFS Investment Management (Lux) S.à r.I. (MFS Lux) - authorized under Luxembourg law as a management company for Funds domiciled in Luxembourg and which both provide products and investment services to institutional investors and is registered office is at S.a.r.l. 4 Rue Albert Borschette, Luxembourg L-1246. Tel: 352 2826 12800. This material shall not be circulated or distributed to any person other than to professional investors (as permitted by local regulations) and should not be relied upon or distributed to persons where such reliance or distribution would be contrary to local regulation; Singapore – MFS International Singapore Pte. Ltd. (CRN 201228809M); Australia/New Zealand - MFS International Australia Pty Ltd ("MFS Australia") (ABN 68 607 579 537) holds an Australian financial services licence number 485343. MFS Australia is regulated by the Australian Securities and Investments Commission.; Hong Kong - MFS International (Hong Kong) Limited ("MIL HK"), a private limited company licensed and regulated by the Hong Kong Securities and Futures Commission (the "SFC"). MIL HK is approved to engage in dealing in securities and asset management regulated activities and may provide certain investment services to "professional investors" as defined in the Securities and Futures Ordinance ("SFO").; For Professional Investors in China - MFS Financial Management Consulting (Shanghai) Co., Ltd. 2801-12, 28th Floor, 100 Century Avenue, Shanghai World Financial Center, Shanghai Pilot Free Trade Zone, 200120, China, a Chinese limited liability company registered to provide financial management consulting services.; Japan - MFS Investment Management K.K., is registered as a Financial Instruments Business Operator, Kanto Local Finance Bureau (FIBO) No.312, a member of the Investment Trust Association, Japan and the Japan Investment Advisers Association. As fees to be borne by investors vary depending upon circumstances such as products, services, investment period and market conditions, the total amount nor the calculation methods cannot be disclosed in advance. All investments involve risks, including market fluctuation and investors may lose the principal amount invested. Investors should obtain and read the prospectus and/or document set forth in Article 37-3 of Financial Instruments and Exchange Act carefully before making the investments; Bahrain - This document has not been approved by the Central Bank of Bahrain which takes no responsibility for its contents. No offer to the public will be made in the Kingdom of Bahrain and this document is intended to be read by the addressee only and must not be passed to, issued to, or shown to the public generally. The Central Bank of Bahrain assumes no responsibility for the accuracy and completeness of the statements and information contained in this document and expressly disclaims any liability whatsoever for any loss howsoever arising from reliance upon the whole or any part of the contents of this document. The Board of Directors and the management of the issuer accepts responsibility for the information contained in this document. To the best of the knowledge and belief of the board of directors and the management, who have all taken all reasonable care to ensure that such is the case, the information contained in this document is in accordance with the facts and does not omit anything likely to affect the reliability of such information.; Kuwait - This document is not for general circulation to the public in Kuwait. The information has not been licensed for offering in Kuwait by the Kuwait Capital Markets Authority or any other relevant Kuwaiti government agency. No private or public offering of the information is being made in Kuwait, and no agreement relating to the information will be concluded in Kuwait. No marketing or solicitation or inducement activities are being used to offer or market the information in Kuwait.; Oman - For Residents of the Sultanate of Oman: The information contained in this document does not constitute a public offer of securities in the Sultanate of Oman as contemplated by the Commercial Companies Law of Oman (Royal Decree 4/74) or the Capital Market Law of Oman (Royal Decree 80/98). This information is being circulated on a limited basis only to corporate entities that fall within the description of sophisticated investors (Article 139 of the Executive Regulations of the Capital Market Law). The recipient acknowledges that they are a sophisticated investor who has experience in business and financial matters and is capable of evaluating the merits and risks on an investment.; South Africa - This document, and the information contained is not intended and does not constitute, a public offer of securities in South Africa and accordingly should not be construed as such. This document is not for general circulation to the public in South Africa. This document has not been approved by the Financial Sector Conduct Authority and neither MFS International (U.K.) Limited nor its funds are registered for public sale in South Africa.; UAE - This document, and the information contained herein, does not constitute, and is not intended to constitute, a public offer of securities in the United Arab Emirates and accordingly should not be construed as such. The information is only being offered to a limited number of exempt investors in the UAE who fall under one of the following categories of non-natural Qualified Investors: (1) an investor which is able to manage its investments on its own, namely: (a) the federal government, local governments, government entities and authorities or companies wholly-owned by any such entities; (b) international entities and organisations; or (c) a person licensed to carry out a commercial activity in the UAE, provided that investment is one of the objects of such person; or (2) an investor who is represented by an investment manager licensed by the SCA, (each a "non-natural Qualified Investor"). The information and data have not been approved by or licensed or registered with the UAE Central Bank, the Securities and Commodities Authority, the Dubai Financial Services Authority, the Financial Services Regulatory Authority or any other relevant licensing authorities or governmental agencies in the UAE (the "Authorities"). The Authorities assume no liability for any investment that the named addressee makes as a non-natural Qualified Investor diligence on the accuracy of the information relating to the securities. If you do not understand the contents of this document you should consult an authorised financial adviser.: Saudi Arabia - This document may not be distributed in the Kingdom except to such persons as are permitted under the Investment Funds Regulations issued by the Capital Market Authority. The Capital Market Authority does not make any representation as to the accuracy or completeness of this document, and expressly disclaims any liability whatsoever for any loss arising from, or incurred in reliance upon, any part of this document. Prospective purchasers of the securities offered hereby should conduct their own due diligence on the accuracy of the information relating to the securities. If you do not understand the contents of this document, you should consult an authorised financial adviser.; Qatar-This material/fund is only being offered to a limited number of investors who are willing and able to conduct an independent investigation of the risks involved in an investment in such material/fund. The material does not constitute an offer to the public and is for the use only of the named addressee and should not be given or shown to any other person (other than employees, agents or consultants in connection with the addressee's consideration thereof). The fund has not been and will not be registered with the Qatar Central Bank or under any laws of the State of Qatar. No transaction will be concluded in your jurisdiction and any inquiries regarding the material/fund should be made to your contact outside Qatar.